

RLI Design Professionals is a Registered Provider with
The American Institute of Architects Continuing Education Systems.
Credit earned on completion of this program will be reported to
CES Records for AIA members. Certificates of Completion
for non-AIA members are available on request.

This program is registered with the AIA/CES for continuing professional education. As such, it does not include content that may be deemed or construed to be an approval or endorsement by the AIA of any material of construction or any method or manner of handling, using, distributing, or dealing in any material or product. Questions related to specific materials, methods, and services will be addressed at the conclusion of this presentation.

Copyright Materials

This presentation is protected by US and International Copyright laws. Reproduction, distribution, display and use of the presentation without written permission of the speakers is prohibited.

© RLI Design Professionals



Today's Speaker



Scott Simpson, FAIA, LEED AP

Course Description

Running a successful design firm requires a multitude of skills.

Design and technical talent are prerequisites, and you'll also need some marketing, some management, and financial savvy.

This is true regardless of firm size, location, or specialty.

Is all of that "leadership?"

Or is "leadership" something more?

Learning Objectives

Participants in this session will:

- 1. Consider "big truths" of design firm leadership.
- 2. Evaluate 7 skills that are important for design firm leaders.
- 3. Review different leadership styles that can be applied in design firms.
- 4. Study 4 proven techniques of leadership in design firms.

The Design Enterprise Cycle



Big Truths

LEADERSHIP...

- 1 Is necessary for the success of any complex enterprise.
- Is not taught in design school, but leadership can be learned.
- Requires knowledge, self confidence, and trust in others.
- Is deliberate, not accidental.
- **5** Requires a team effort.

What Is Leadership?

Leadership is the ability to:

Understand both the big picture and the details

Set clear goals, objectives, strategies, and tactics

Delegate, putting the right people in the right places

Motivate people at multiple levels


Adjust as needed

Hold people accountable for their performance

Achieve results by inspiring and motivating others



George Washington




Leadership by example


Abraham Lincoln

Aspirational

Values-driven



Teddy Roosevelt




Inspiring

Action-driven

Mahatma Gandhi

Passive but Persuasive



Vince Lombardi



Bluster

Intimidation

Hernando Cortes



Burn the boats

Lewis & Clark


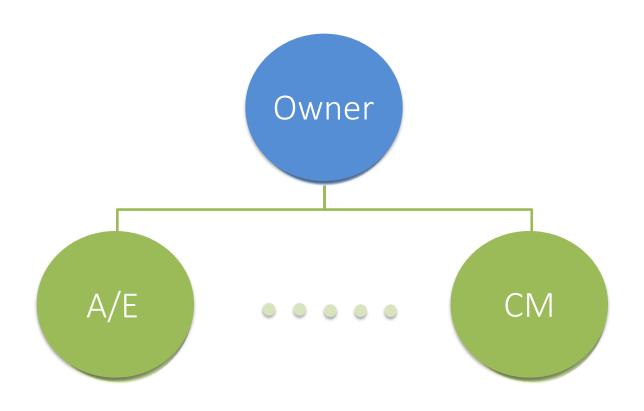
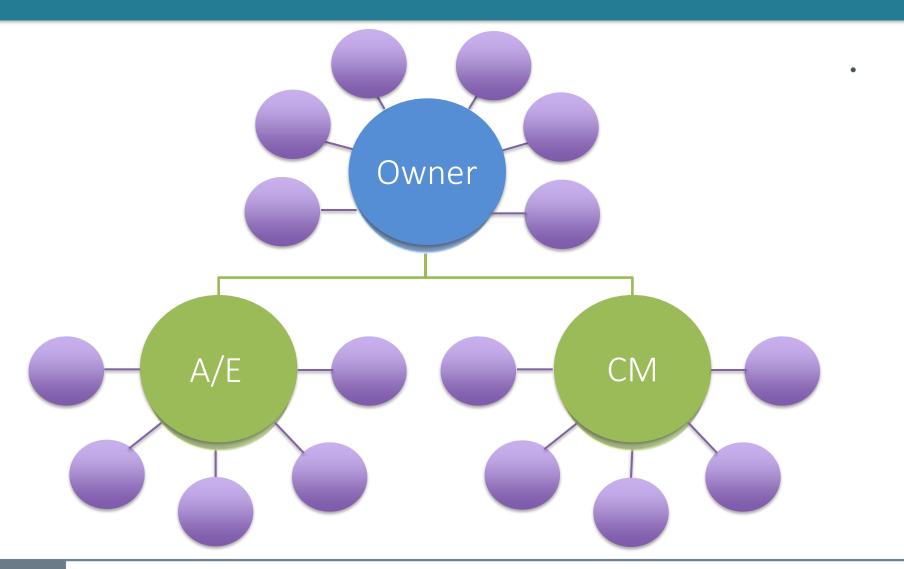


Figure it out as you go

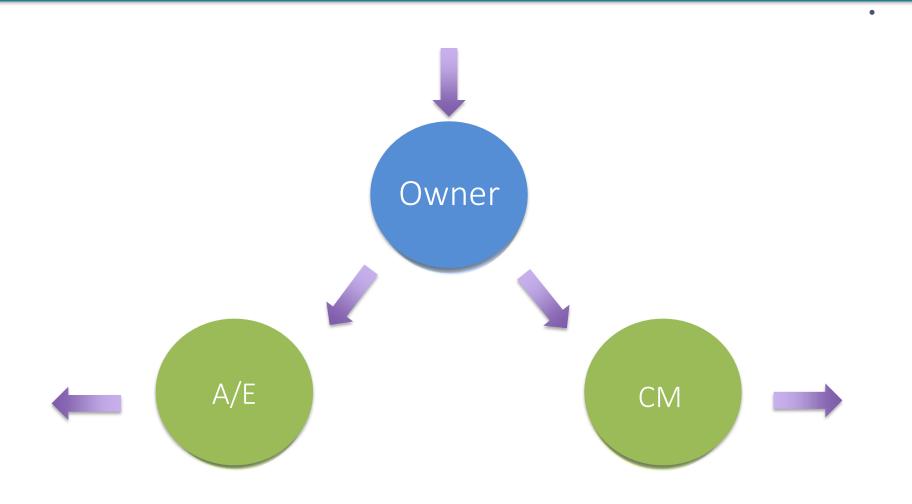
Typical Project Team: Diagram #1




Typical Project Team: Diagram #2



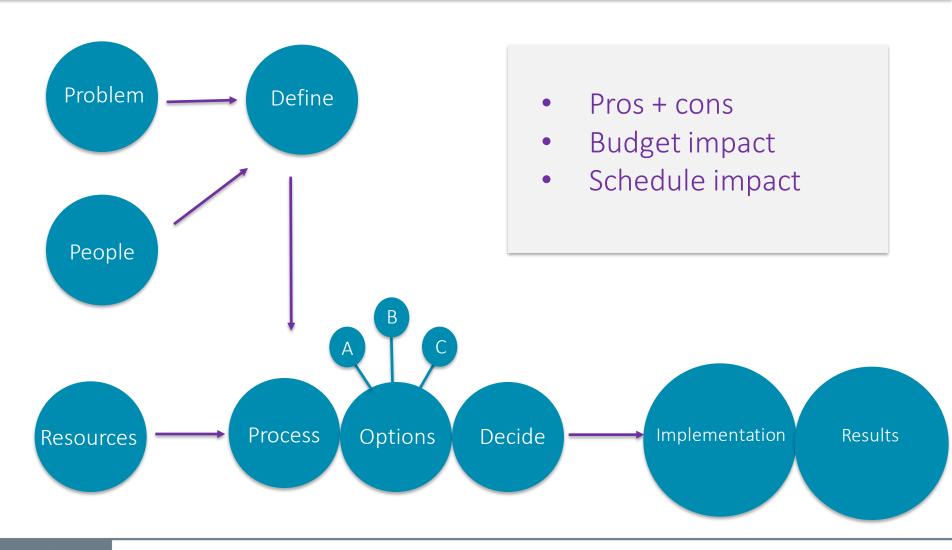
Typical Project Team Under Stress



Your Team



Decision Ready Information



Leadership Techniques

- 1 Be clear about your expectations
- Never undercut the mission or goals
- 3 Use metrics to reinforce results
- 4 Broadcast the "wins"
- 5 Different people respond differently; treat them accordingly

Thank you for your time!

QUESTIONS?

This concludes The American Institute of Architects
Continuing Education Systems Program



Barbara Sable, AVP, RLI Design Professionals

Barbara.Sable@rlicorp.com

Jennifer Walton, Client Operations Representative

Jennifer.Walton@rlicorp.com

